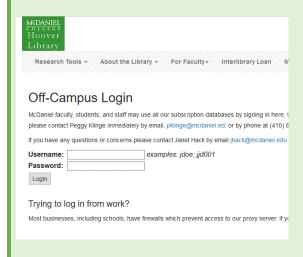
INSTRUCTIONS FOR ACCESSING ONLINE HOOVER LIBRARY RESOURCES AT

http://hoover.mcdaniel.edu or http://lib.hoover.mcdaniel.edu/home

OVERVIEW

Access Hoover Library online resources off-campus by logging in with your username and password that you use for all other McDaniel College services.



Databases that you will frequently be using:

- Horn Book Guide/Reviews Database
- Wilson's Children's Core Collections
- Wilson's Graphic Novels Core Collection
- Wilson's Middle and Junior High Core Collections
- Wilson's Nonbook Materials Core Collection
- Wilson's Senior High Core Collections
- Novelist

Journals that you will frequently be using:

- AASL's Knowledge Quest
 - Booklinks
 - Booklist
 - Kirkus
- School Library Connection
- School Library Journal
- VOYA

If, after reading the following instructions, you still need help, please:

- Text a librarian at: 410-346-5640
- Call a librarian at: 410-857-2281 or 410-857-2282
- Chat with a librarian at: http://ask.hoover.mcdaniel.edu
- See the <u>Library Research Guides</u> for School Librarianship

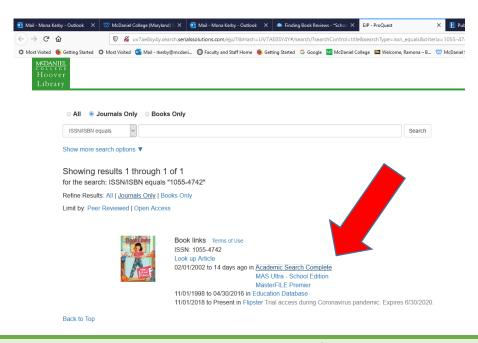
INSTRUCTIONS FOR ACCESSING JOURNALS

- 1. Go to http://hoover.mcdaniel.edu.
- 2. On the left menu bar, click on "Find Journal by Title."
- 3. Insert the title of the journal.





4. IMPORTANT! To get to the journal, you must then select your "Access Point." Try choosing the top option. See red arrow.



- 5. For each journal, click on the month and year of the journal you want.
- 6. Then look on the left side and select "reviews."
- 7. Or, you may choose the option "Search Within this Publication" and then "Advanced Search."

INSTRUCTIONS FOR ACCESSING WILSON'S DATABASES

You may search by title, by subject, or other ways when you click on the Advanced Search.

- 1. Go to http://hoover.mcdaniel.edu.
- 2. Click on A-Z database list.
- 3. Go to bottom of list and choose Wilson's Children's Core Collections.
- 4. Insert your McDaniel College username and password.
- 5. Click on Advanced Search.
- 6. Find all the options, but select option "Most Highly Recommended" and then insert the title of the book.
- 7. If it is not listed as "Most Highly Recommended" then select another title to read. Wilson's gives you two other recommendation levels—the Core Collection and the Archival one.
- 8. See the following two screen shots.



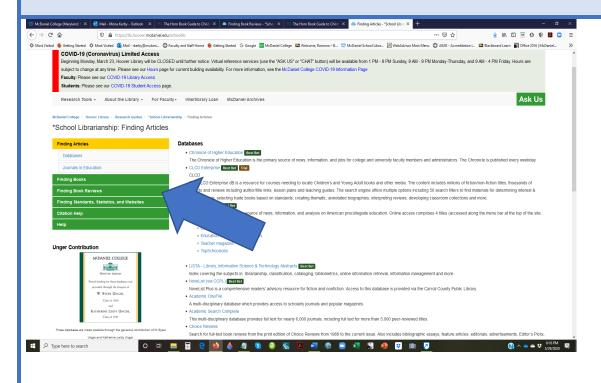
INSTRUCTIONS FOR HORN BOOK GUIDE/REVIEWS DATABASE

- 1. Go to http://hoover.mcdaniel.edu.
- 2. Click on A-Z database list and choose Horn Book Guide Online.
- 3. Use the login and password you see to log in to the Horn Book site.

NOTE: The HB Guide is DIFFERENT from the HB Magazine.

USING RESEARCH GUIDES

- 1. Go to Hoover Library at https://lib.hoover.mcdaniel.edu/home.
- 2. Click on "Research Guides."
- 3. Find the subject "School Librarianship" and click on it. See links:
 - a. School Librarianship
 - b. SLM 502
 - c. RSM 541
- 4. Click on the second School Librarianship.
- 5. On left side, select "Finding Book Reviews."



- 6. Select the journal or database you want.
- 7. IMPORTANT! To get to the journal, you *must* then select your "Access Point." Try choosing the top option. See red arrow on next page.

